

SILU Southern Illinois University

HOW WE GOT HERE

- » No state budget since FY15
- » \$13 million in one-time and permanent cuts in FY16
- » \$21 million in permanent cuts in FY17
- » Enrollment decline
- » Two stopgaps applied to balance FY16 budget
- » No appropriations to apply to FY17 to date
- » Must plan for FY18 without clear state budget picture

SIU Southern Illinois University

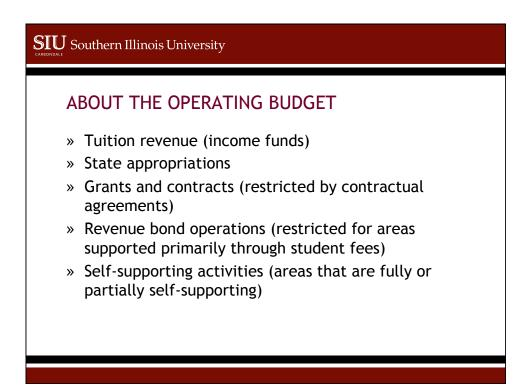


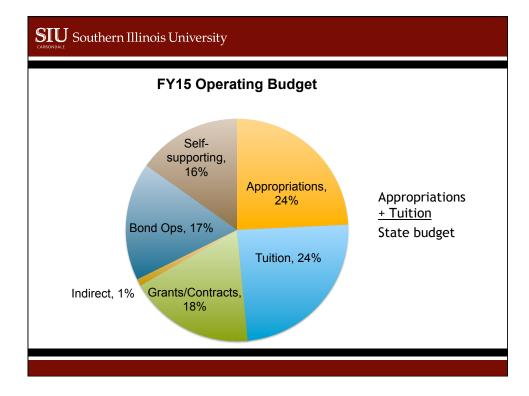
% of unit budget reduced

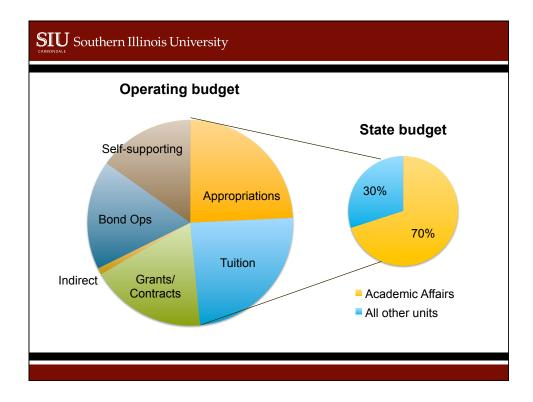
- » Academic Affairs, 9.2%
- » School of Law, 10.0%
- » Admin. and Finance, 10.0%
- » Chancellor's Office, 10.2%
- » Student Affairs, 10.6%
- » Research, 11.6%
- » Athletics, 12.6%
- » Economic Development, 12.9%
- » Development/Alumni, 13.1%
- » Campus-wide, 15.9%

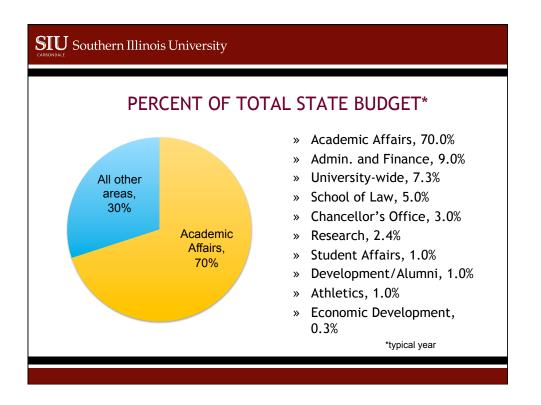
University-wide impact

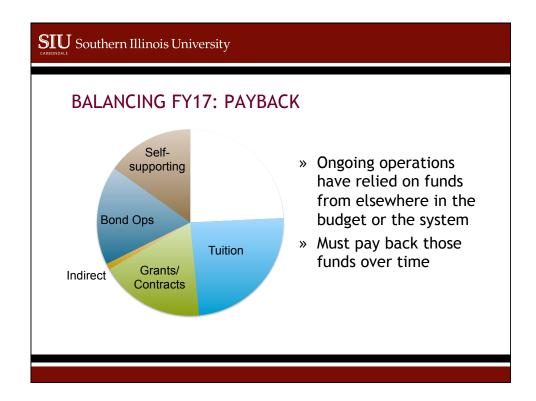
- » 155 vacant positions
- » ~17 layoffs or non-renewal of contracts
- » Reduction in graduate assistantships
- Reductions in funds for library materials, research centers, deferred maintenance, general operations

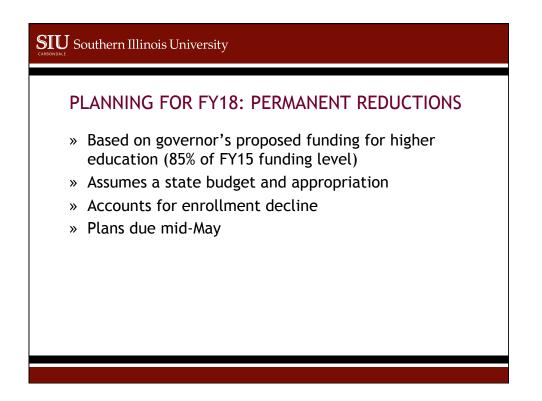












SIU Southern Illinois University

BUDGET REDUCTIONS

FY17 PAYBACK:

\$8.3 million to \$11 million

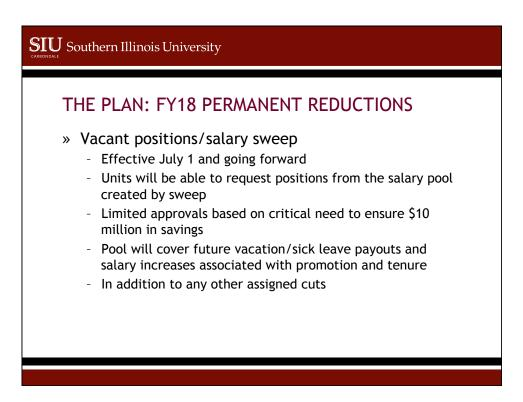
- » "One-time": paid back over 10 years
- » Based on total spending of state budgets in FY17 by unit
- » First-year based on March 31; future years on actual spend
- » Final number depends on April-June savings and FY17 stopgap
- » State or local funds can be used; approach can vary by year

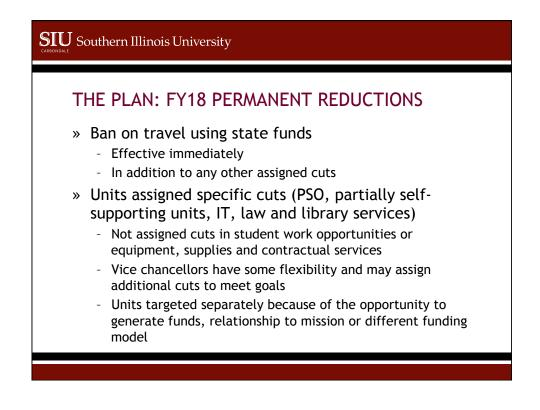
FY18 BUDGET: \$19 million

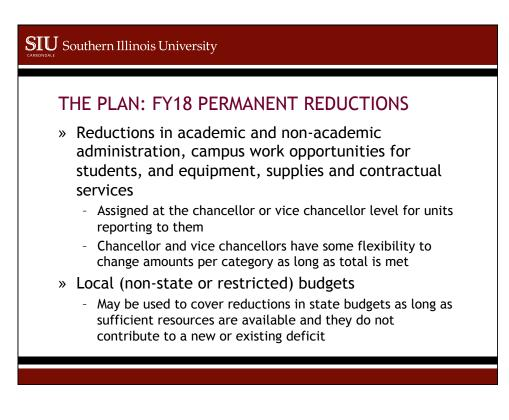
- » Permanent reductions
- » State accounts only
- » Not across-the-board
- » Vice chancellors/ chancellor have flexibility in how they apply some reductions

SIU Southern Illinois University

THE PLAN: FY18 PERMANENT REDUCTIONS \$10,000,000 » Vacant positions Equipment, supplies, contractual services \$ 1,500,000 » » Campus work opportunities for students \$ 1,000,000 » State-funded travel \$ 535,000 » Plant and service operations \$ 1,500,000 \$ 1,200,000 » Partially self-supporting units » Academic administration \$ 1,000,000 \$ » Non-academic administration 750,000 Ś » Information technology 500,000 » School of Law \$ 465,000 » Library Ś 400,000 166,000 » Development and alumni relations \$











- » Academic Affairs, 4%
- » School of Law, 5%
- » Development/Alumni Relations, 6%
- » Student Affairs, 11%
- » Administration and Finance, 11%

- » Research, 14%
- » Chancellor's office, 14%
- » Athletics, 19%
- » Economic Development, 20%

SIU Southern Illinois University

FY18 PERMANENT REDUCTIONS BY UNIT % of state budget excluding vacant positions

Unit	Total State Budget	Permanent Reductions	% of Unit State Budget
Academic affairs	\$116,718,962	\$4,254,907	4%
School of law	\$9,137,878	\$465,000	5%
Dev./Alumni	\$2,666,315	\$166,000	6%
Student Affairs	\$2,274,099	\$256,101	11%
Admin./Finance	\$17,618,980	\$1,990,951	11%
Research	\$4,711,579	\$679,234	14%
Chancellor	\$5,759,624	\$798,762	14%
Athletics	\$1,551,833	\$300,000	19%
Economic Dev.	\$500,511	\$100,102	20%

SIU Southern Illinois University

THE PLAN: FY17 PAYBACK

- » Campus units: \$4.3 million to \$7 million total, assigned by unit to vice chancellor
- » Unrestricted plant funds: \$2 million
- » Central allocation of Distance Education tuition: \$1 million
- » Central allocation of summer semester tuition: \$1 million

